

Kingsfield First School Year I Home Learning Menu

Please complete a selection of activities each day from the table below

English			Maths		
Challeng	Challenge 2	Challenge 3	Challenge 1	Challenge 2	Challenge 3
el	·	, and the second	·	Č	, and the second
See	Read, 'Fee! Fi! Fo! Fum!'	Read, 'Fee! Fi! Fo! Fum!' We			
e-mail	We don't see the Giant in	don't see the Giant in the	There is a range of	puzzles for you to solve beli	ow. Take your pick ©
	the story. Draw a picture	story. Draw a picture of		How many can you solve?	
	of what you think he	what you think he looks like			
	looks like and write	and write sentences to			
	adjectives to describe him.	describe him.			
See	Write a setting	Write a setting description	Log onto Education City	Log onto Education City	Log onto Education City
e-mail	description for Grandma's	for Grandma's house. You	and play on Play Live.	and play on Play Live.	and play on Play Live.
	house. You can write	can write about the inside,	Let your teacher know	Let your teacher know	Let your teacher know
	about the inside or the	outside - or even both. Make	your best score!	your best score!	your best score!
	outside. Make sure you	sure you use 2A sentences			
	use 2A sentences.	and conjunctions (and, but)			
Read 'The Three Billy Goats Gruff', and answer the questions on the			Goto	Goto	Goto
following page.			https://www.topmarks.co	https://www.topmarks.co.u	https://www.topmarks.co.u
			.uk/learning-to-	k/learning-to-count/place-	k/learning-to-count/place-
			count/place-value-	<u>value-basketball</u> Choose	value-basketball Choose
			<u>basketball</u> Choose	rumbers up to 29.	rumbers up to 49.
			numbers up to 19.		

Go on Education City and choose some English activities. There are lots	Go to Education City and choose some Maths activities. Why don't you
of reading and writing ones to choose from.	have a go on Play Live.
Go to YouTube and search for 'Twinkl Story Time'. Listen to the story	Go to NumBots and play in either 'Story' or 'Challenge' mode.
and ask your child some of the questions below.	
Create an account on Oxford Owls. There are lots of online books and	Create a free parents account at https://www.themathsfactor.com/games/
phonics activities to do.	Play a range of maths based games.

There are a range of daily online lessons available on https://www.bbc.co.uk/bitesize/tags/zjpqqp3/year-1-and-p2-lessons/1 which you may find useful for your child.

Phonics				
Challenge 1	Challenge 2	Challenge 3		
Log on to Phonics Play (Username:	Log on to Phonics Play (Username:	Log on to Phonics Play (Username:		
march20 Password: home) and play	march20 Password: home) and play	march20 Password; home) and play		
Buried Treasure- Phase 3.	Buried Treasure - Phase 5.	Buried Treasure – Phase 5.		
Go to YouTube and search for Geraldine	Go to YouTube and search for Geraldine	Go to YouTube and search for Geraldine		
the Giraffe does 'ch' Can you write the	The Giraffe does 'ea' Can you write the	The Giraffe does 'aw' Can you write the		
words?	worde?	words?		
Write 'ch' words on pieces of paper and	Write 'ea' words on pieces of paper and	Write 'aw' words on pieces of paper and		
draw a picture on another piece to match	draw a picture on another piece to match	draw a picture on another piece to match		
each word. Then ask someone to play	each word. Then ask someone to play	each word. Then ask someone to play		
Snap with you.	Snap with you.	Snap with you.		

Topic

Draw a picture of your Teacher and/or Teaching Assistant from this year. Write words around the picture to describe them. Please be nice! © Please send us your pictures, we would love to see them.

What are your favourite memories from Year 1? Draw or write (or both) about some of the things we have done this year such as when the Toy Man came and helped us all to make a wooden toy, Forest School, swimming (Perfect Panthers only) or some of the wonderful topics or lessons we have had.

What are you most looking forward to about next year? It might be your new teacher, classroom or topics. It is really exciting going to a new class - we know you will have a great time ©

Code Breaker Addition

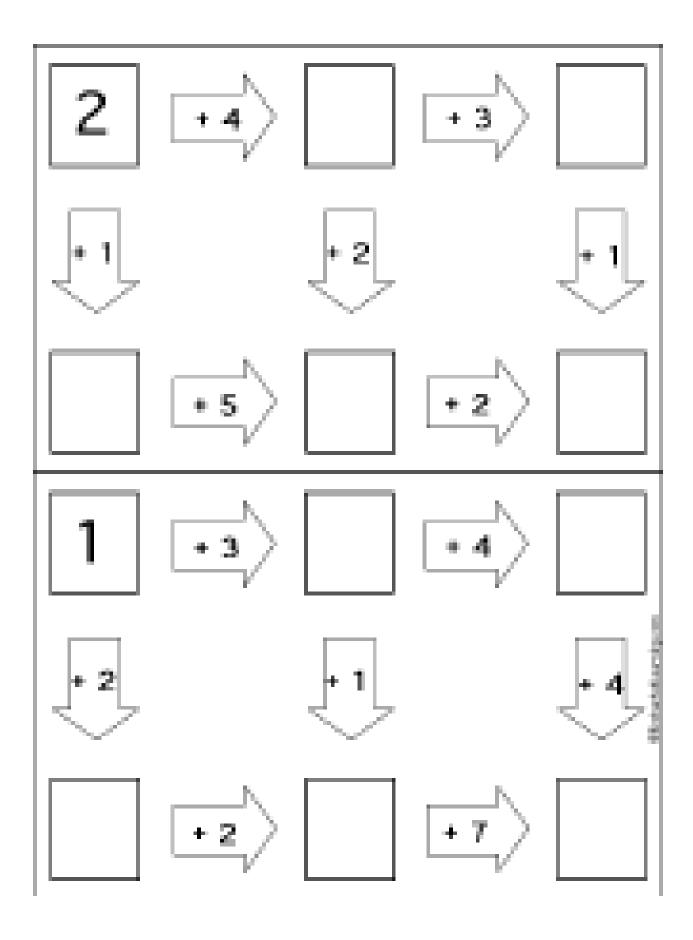
Amazing Fact

The most commonly used password, and therefore the easiest to hack, is 123456.

Challenge

Using the code below, work out the answers:

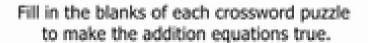
α	b	С	d	e
1	2	3	4	5
f	g	h	i	j
6	7	8	9	10



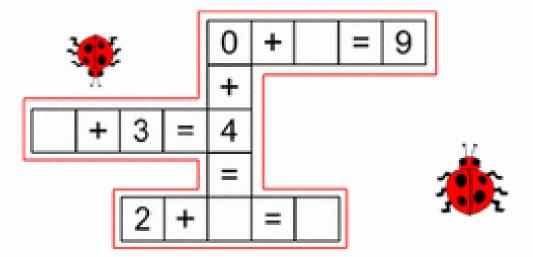
6	+		=	14
+		+		+
	+	9	=	16
=		=		=
13	+		=	

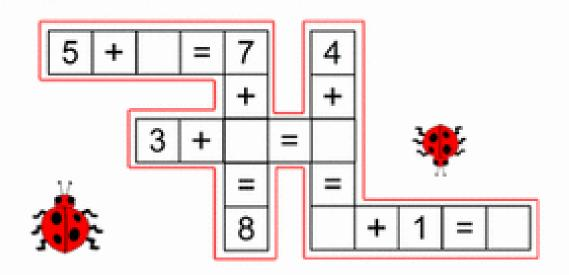
20	1	12	=	
+		+		+
25	-		=	13
=		=		=
	1		=	

Math Crossword FUN









Copyright 2015-2014 Education.com

Orașted by soulinears

The Three Billy Goats Gruff

Once upon a time, there were three Billy Goats Gruff who lived in a valley. One day, they saw a field of sweet, green grass, but to get there they had to cross a bridge and underneath there lived a terrible, grumpy troll. The three goats made a plan.

The smallest Billy Goat Gruff came to the bridge. "Who's that trip trapping over my bridge?" growled the troll.

"It's only me, the little Billy Goat Gruff," said the smallest goat.

"Then I'm going to eat you up!" roared the troll.

"Don't eat me, I'm much too little," said the smallest Billy Goat Gruff. "My brother is coming after me and he is much bigger." So the troll waited for him.

Next, the medium-sized Billy Goat Gruff came over the bridge. "Who's that trip trapping over my bridge?" growled the troll.

"It's only me, the medium-sized Billy Goat Gruff," said the goat.

"Then I'm going to eat you up!" roared the troll.

"Don't eat me, I'm much too little," said the medium-sized Billy Goat Gruff. "My brother is coming after me and he is much bigger." So the troll waited for him.

Soon, the biggest Billy Goat Gruff came over the bridge.

"Who's that trip trapping over my bridge?" growled the troll.

"It's me. Big Billu Goat Gruff," said the goat.

"Then I'm going to eat you up!" roared the troll

"Oh no you won't!" shouted the biggest goat, and he charged at the troll. Smack! He butted him right over the edge of the bridge. The troll fell into the river and was never seen again.

The big Billy Goat Gruff joined his brothers. They found their field of sweet, green grass and ate lots.



The Three Billy Goats Gruff **Questions**

1.	Where did the three Billy Goats Gruff want to go?
2.	Write down one thing that the troll says over and over again.
3.	Who lived under the bridge?
4.	Which Billy Goat Gruff went first?
5.	What could the troll hear as the goats crossed the bridge?
6.	What did the first two goats say to the troll to make him wait?
7.	Do you like that the biggest goat butted the troll over the bridge? Why?
8.	Which is your favourite part of the story?

Reading Questions

Questions to ask your child when reading - Key Stage 1

Before reading the books

- Can you point to the title? or What is this? (pointing to the title)
- What do you think this story will be about? What might happen in the story?
- What do we call the writing on the back of the book?
 (Blurb) or What does the blurb tell us?

During the reading of the book:

- What is happening in the pictures?
- What has happened so far?
 Is it what you expected to happen?
- What might happen next?
 How do you think the story might end?
- What sort of character is...?
 Is he/she friendly/ mean/ nice...?

Questions to ask your child when reading - Key Stage 1

At the end of the book

- Did you like this book? Why?
 (Encourage children to develop their opinion about books by encouraging them to explain their reasons)
- What was your favourite part? Why?
- What was the most interesting/ exciting part of the book? Can you find it?
- What sort of character was...?
- Why did that character do ...
 (give a situation/ event from the story)?
- What happened in the story?

