Learning Lions

Please find todays learning tasks below.

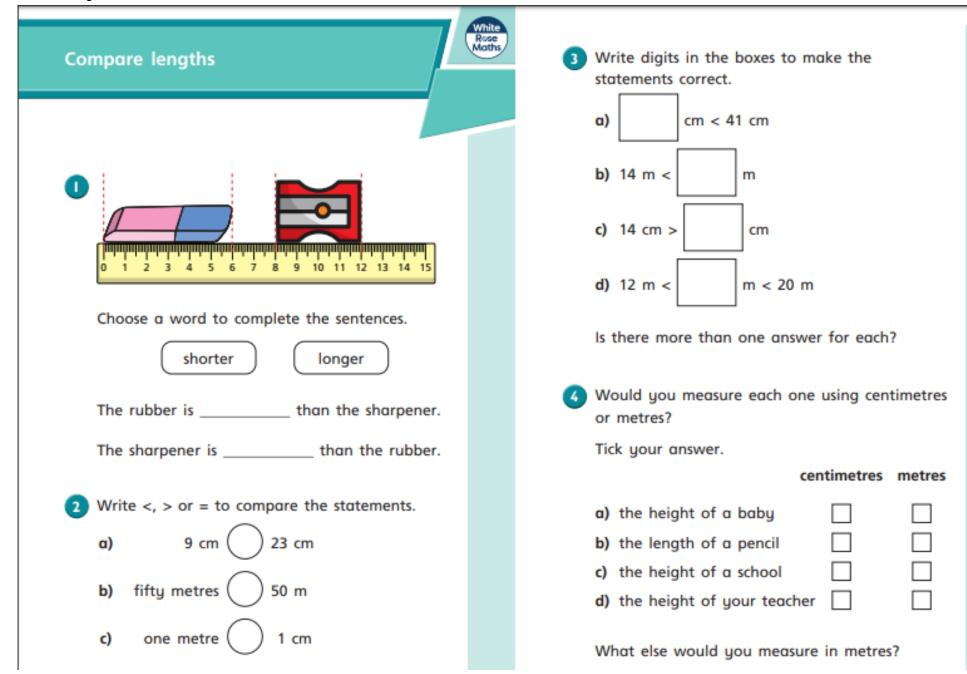
The table below explains the tasks and you will find the resources underneath. Your child will know which challenge they usually access in each subject and which task will be appropriate for them.

	Year group: 2 Date: 06.05.20							
English								
	Watch <u>https://www.youtube.com/watch?v=wU1GxIOfqyw</u>							
	Sam's Sandwich by David Pelham							
	Challenge 1	Challer	ige 2	Challenge 3				
	Today we will make a sandwich. Make a note of the ingredients you use and how you made it as you will write these instructions tomorrow. It will be helpful if you can take some photos as you're making it to help you remember tomorrow.							
Maths	Warm Up – complete 'On the face of it' Education City homework task. Remember your log in is in your blue home link book!							
	Challenge 1	Challer	ige 2	Challenge 3				
	Complete the activity sheets below (both sheets) measuring and comparing lengths.							
	Remember to complete your problem solving / reasoning tasks.							
Reading	Recap with your adult the story of Rumpelstiltskin so far and then please read pages 21 – end of the story Rumpelstiltskin on Oxford Owl. <u>https://www.oxfordowl.co.uk/api/digital_books/1491.html</u> Complete Activity 2 as a follow up.							
Phonics	Can you solve the muddled words? (see below)							

Other	Today we are continuing to think and learn about VE Day. Read the sheets below (use challenge 1, 2 or 3 as you do for English) After you have read the sheet, see if you can answer the questions. Have a go at making bunting – maybe you could decorate your window ready for Friday?
	Thave a go at making bunning – maybe you could decorate your window ready for Thiday?

Unless otherwise specified, please complete the tasks in either your home learning book or print out the document below.

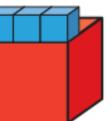
Maths Challenge ALL



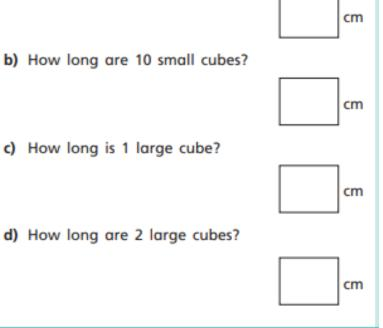
Maths Challenge ALL Cont'd

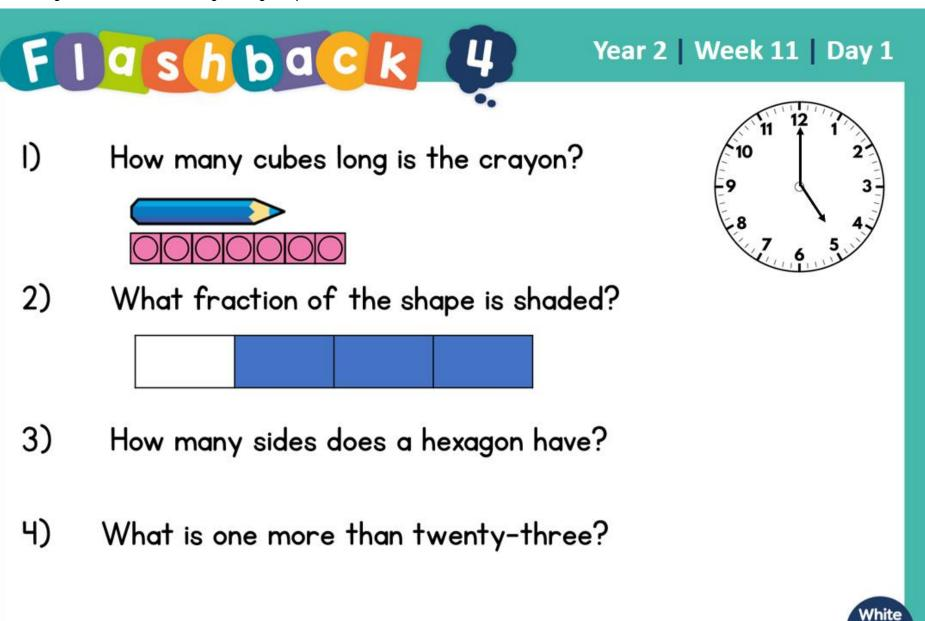
S Write <, > or = to compare the statements. 7 a) 39 cm + 9 cm 47 cm 22 m – 6 m () 0 m + 15 m b) c) 4 cm + 13 cm () 20 m - 3 m 6 5 m = 5 cma) Why is the statement wrong? Talk about it with a partner b) Write < or > to correct the mistake. 5 m 5 cm

One large cube is three times as long as one small cube.



- One small cube is 5 cm long.
- a) How long are 2 small cubes?

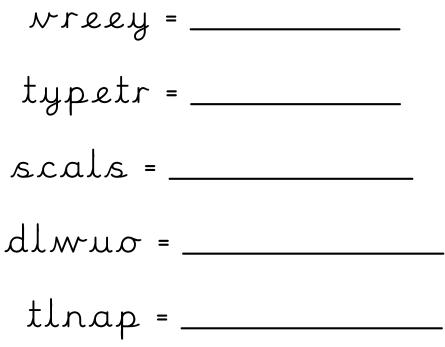




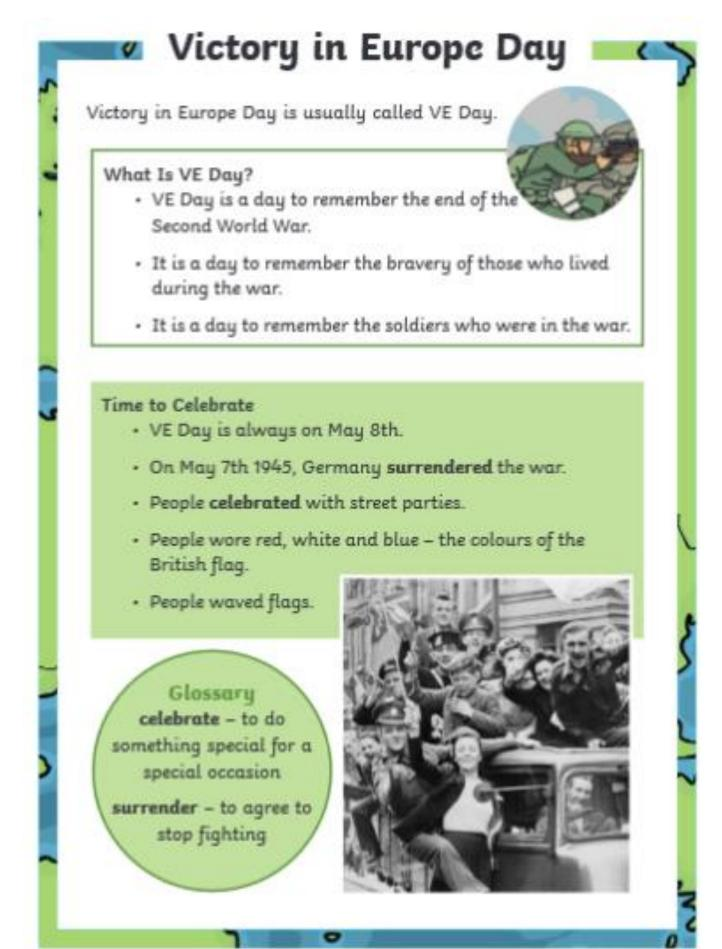
Rose Math Phonics / Spelling

Can you spell these muddled words?

hbinde = _____ vre kerba = _____ type sgars = _____ scal tbah = _____ dlwe ktaes = _____ tlne



Topic Challenge 1 and 2



Questions

1. Complete this sentence:

Victory in Europe Day is usually called.

VE Day Peace Day PE Day

What do we remember on VE Day? Tick one.



the end of the First World War

the end of the Second World War



the end of the Third World War

3. When is VE Day? Tick one.

May 7th May 8th May 9th

4. What did people do to celebrate VE Day? Tick two.

님	

they went swimming

they had street parties

they wore red, white and blue

they wore green, purple and pink

5. What does the word surrender mean? Tick one.

l		
ľ		٦
l, F		1
l		

to agree to go to a party

to agree to stop fighting



Topic Challenge 3



Questions

1. Complete this sentence:

Victory in Europe Day is usually called _____

2. What do we remember on VE Day? Tick one.

the end of the First World War

the end of the Second World War

the end of the Third World War

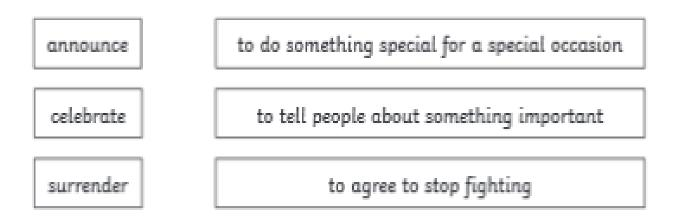
3. What happened on May 7th, 1945? Tick one.

people in London had parties

Germany surrendered the war

Winston Churchill made a speech

- Write two ways people celebrated the end of the war.
- 5. Match the word to the correct meaning.



Bunting Task - Create some bunting to decorate your window for Friday. Draw / Print as many as you want to colour over the next few days!

