Please find todays learning tasks below.

The table below explains the tasks and you will find the resources underneath.

DO NOT PRINT PAGES use your homework book for writing, drawing and recording activities detailed below.

	Year group:		Date:		
	Pre Nursery	Challenge 1	Challenge 2	Challenge 3	
English/ Reading		Look at the website below. (copy and paste the link into google) This website offers the opportunity for children to listen to different stories for free.			
		Please make sure you have clicked on the top tab that says 'littlest listeners'			
		Then choose a book that you would like to listen to.			
		Talk about the story—			
		Who are the characters?			
		What are the settings?			
	Please see below for nursery home learning weekly challenges-	What happened at the beginning, middle and end?			
		https://stories.audible.com/start-listen			
	complete 1 or more each day.		(See page 2)		
	- (See page 1)				
Communi -		Can you complete the 5 things activity below.			
cation & Language		Name 5 things and talk about them.			
		(See page 3)			
Phonics/					
Reading		Can you complete the I spy initial sounds activity provided below.	Can you complete the I spy reading activity provided below.	Can you learn the phase 2 common exception words	
		·		from the sheet provided below.	
		(See page 4)	Don't worry about matching the words with lines if you haven't got a printer, just find the correct picture on the sheet.	Remember common exception words can't be sounded out you just have to remember them by sight.	
			(See page 5)	(See page 6)	

1 Complete a Puzzle

Find a puzzle you have at home and see if you can complete it by yourself. 2 Junk Modelling

Make a 3D model using clean recyclables.

3 Send Some Post
Draw a picture or
write to a friend
or family member. Pop
it in a stamped and
addressed envelope

and put it in the post

Learn a New Skill

Master a new skill, like tying a shoelace or doing up your own buttons. 5 Go on a Shape Search

Look around your home to see how many 2D and 3D shapes you can find. Record how many you find on a piece of paper. Be an Artist

when you can.

Draw or paint a picture of something you can see in your home.

7 Get Baking

Choose a recipe of something you like to eat. Take care to measure out the ingredients and follow the recipe. Study Nature

Look out the window, or go in the garden if you can. Draw or write about what you can see. Are there any animals or birds?

CABBBB

9 Learn a Nursery Rhyme

Try and learn a new nursery rhyme.

You could try:

- · I'm a Little Teapot
- Pop Goes the Weasel
- Sing a Song of Sixpence

10) Be a Reader

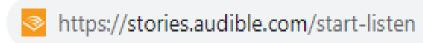
Keep reading anything you can. You can read books, magazines or even cereal packets. 11) Make Up a Dance

Choose some music to listen to and make up your own dance to it.





Listening to a story. -



Start Listening

Littlest Listeners

Click on start listening
Click on littlest listeners
Then choose a story by clicking on the image

5 Things. -

Name **5** things



... that **smell** nice!

Name **5** things



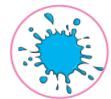
... that **feel** soft!

Name **5** things



... that **sound** nice!

Name 5 things



... that are blue!

Name 5 things



... that are **red**!

Name 5 things



... that are **green!**

Name 5 things



... that taste **sweet**!

Name 5 things



... that are circular!

Name **5** things



... that are rectangular!

Name 5 things



... that are triangular!

Name 5 things



... that are **small**!


Name 5 things



... that are big!

I spy / initial sounds. -

I Spy with My Little Eye

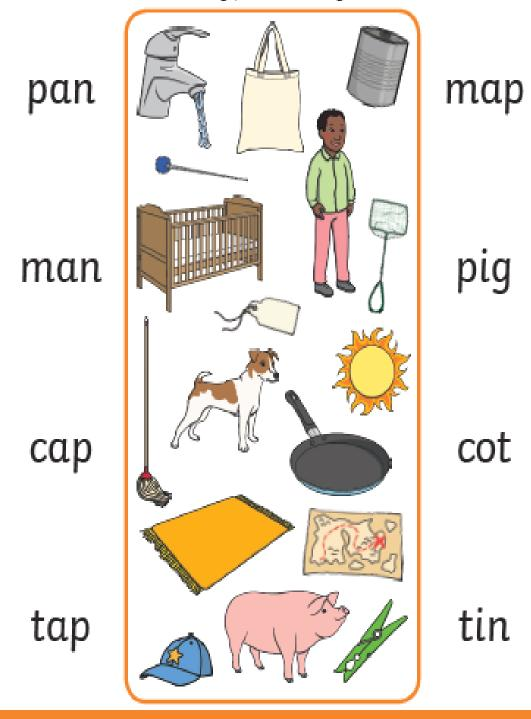


Find something beginning with...

I spy / reading. -

I Spy and Read

Draw a line to the matching picture when you have read each word.



Challenge: Can you spell a word to match one of the other pictures?

Phase 2 Common exception words. -

Phase 2
Ι
no
the
to
go
into