#### Please find todays learning tasks below.

The table below explains the tasks and you will find the resources underneath. Your child will know which challenge they usually access in each subject and which task will be appropriate for them. There is a sticker in the front of their Red Home Learning Books if they were able to get one in the last week. If they did not any exercise book or lined paper will be fine.

	Year group: 1/2 Date: Monday II <sup>th</sup> May						
	Challenge I	Challenge 2	Challenge 3	Challenge 4	Challenge 5		
Our new topic is Space!  Read Back to Earth with a Bump using the PowerPoint.  We are using this story all week so you may like to go over it a few times.							
English	Please see separate	This week we are goin	g on a space adventure!	This week we are going on a space adventure!			
	e-mail First you need to make your own passport.			First you need to make your own passport.			
		Using the template belo	ow, fill in your details	Using the template below, fill in your details and			
		and make an Intergalo	ctic passport. If you	make an Intergalactic passport. If you cannot			
		cannot print, draw you	rown 😊	print, draw your own © Make sure you include			
		Try and include a 2A	sentence when you are	2A sentences when you are describing yourself.			
		describing yourself.		What does your favour	ite planet look like?		
Mathe	This week we are measuring length. Use your hands and feet to			This week we are measuring length. Use a ruler			
	measure large items in	neasure large items in your home.			to draw lines which are the length given.		
Reading	Go to https://www.booktrust.org.uk/books-and-reading/have-some-fun/storybooks-and-games/the-dragon-machine/						
	and read along to 'The Dragon Machine' by Helen Ward.						

## Phonics

Search on YouTube set 2 speed sounds -watch the Read Write Inc video from 9.30am or there may be the one on from the day before!

Read Write Inc.

### Set 2 Speed Soun

Can your parent/carer make a list of the words, afterwards they could read one out at a time and you can spell them!

Search on YouTube set 3 speed sounds -watch the Read Write Inc speed sound video from 9.30am or there may be the one on from the day before!

Ruth Miskin Training

Read Write Inc.

### **Set 3 Speed Sounds**

Can your parent/carer make a list of the words, afterwards they could read one out at a time and you can spell them!

Complete the activity 'Little Bird Spelling' Choose Year Group I or 2 and a coloured bird box to practise your spellings http://www.ictgames.com/littleBirdSpelling/

Other

This week we are learning about SPACE as part of our new topic!

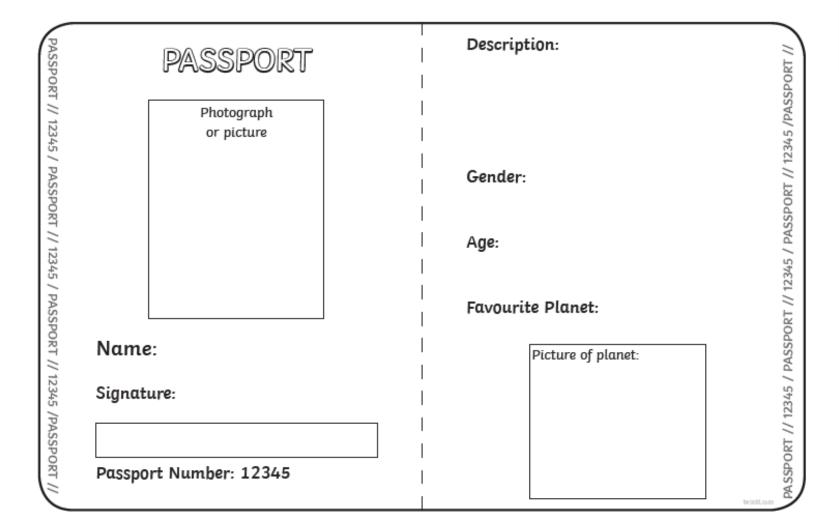
Share this link: https://www.bbc.co.uk/bitesize/topics/zdrrd2p/articles/ztsgj6f

Watch the clip about the planets in our solar system and then complete the activity underneath (with your adult for help) to put the planets in order.

Print and colour / Cut and Paste the planets in the correct place on the activity alternatively draw the correct sequence of the solar system in your book - you could draw around things like different sized coins to draw different sized circles for planets!

Unless otherwise specified, please complete the tasks in either your homework book or on a word document.

## English - Challenge 2/3/4/5

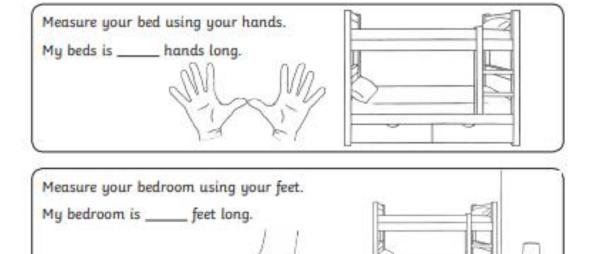






# Measuring Lengths and Heights


We are beginning to measure lengths and heights.



What else can you measure using your feet?

Draw what you have measured here and write how many feet it took to measure it.

2a. A hat is shorter than the scarf but taller than the gloves.



2b. A hen is shorter than the piglet but taller than the mouse.

feet

How many cubes could the <u>hat</u> measure? | How many cubes could the <u>hen</u> measure?

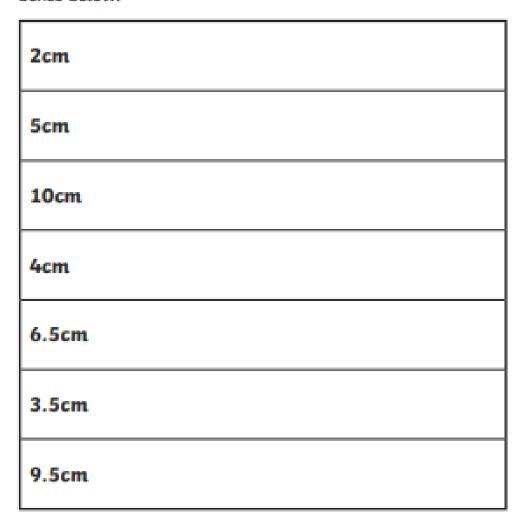
# **Draw and Measure Lines**

### **Amazing Fact**

A pencil has the potential to draw a line 38 miles long.

### Challenge

Using a ruler and a pencil, draw lines the lengths stated in the boxes below.



You could also try to find out:

- what the longest line ever drawn was;
- when the pencil was invented;
- whether the pencil or the rubber came first;
- · how a pencil is made.

## Topic

Colour the images. Cut out the planets and paste them in the correct order from the Sun.

