Good Morning everyone! We hope you're well and have had a nice Easter break. Please find today's learning tasks below.

The table below explains the tasks and you will find the resources underneath. Your child will know which challenge they usually access in each subject and which task will be appropriate for them.

Unless otherwise specified, please complete the tasks in either your Home Learning book or on a word document.

Year group: 4 Date: 20/4/20					
	Challenge 1	Challenge 2	Challenge 3		
English	Watch the clip on your challenge	Watch the clip on your challenge page	Watch the clip on your challenge page		
	page to remind you what	to remind you what homophones are.	to remind you what homophones are.		
	homophones are.	First log into Education City and	First log into Education City and		
	First, log into Education City and	First, log into Education City and complete the homophones activity	First, log into Education City and complete the homophones activity		
	complete the homophones activity	under 'my homework'.	under 'my homework'.		
	under 'my homework'.	under my nomework.	under my nomework.		
		Then, choose the correct homophone	Then, find and match the words which		
	Then, match the picture to the	to complete the sentences and use	sound the same and choose 4 of the		
	correct spelling below.	the homophones given to write your	homophones to write a sentence,		
		own sentences.	showing their different meanings.		
Maths	Multiply these 3 digit numbers	Multiply these 3 digit numbers using	Multiply these 3 and 4 digit numbers		
	using the grid method. Don't forget	the column method. Remember to	using the column method. Watch the		
	to add the numbers together to find	multiply each digit of the largest	clip to remind you.		
	the final answer. An example has	number by the smallest number.			
	been done for you.	Watch the clip to remind you.			
Reading	Read the poem 'Child's Song in Spring' below with an adult, or listen to it being read to you.				
	Look at the way the poet describes the 11 trees in the poem. You may want to look up images of the trees to think about why she describes them in this way. For each tree mentioned, you could strike a pose that helps bring the description to life!				

Topic Today's subject focus is science. Watch this clip to remind you of the properties of solids, liquids and https://www.bbc.co.uk/bitesize/topics/zkgg87h/articles/zsgwwxs	
	Go on a hunt to find some examples of solids, liquids and gases in your home! You could sort them into the table below.


English - Challenge 1

Watch this clip to remind yourself what homophones are: https://www.bbc.co.uk/teach/class-clips-video/english-ks2-wonderful-words-homophones/z732t39

Write the correct letter next to the correct spelling in the table. You will not use them all.

Homophones are words which sound the same but are spelt differently and have different meanings.

Match the pictures to the words.



bare	bear	maid	would
wood	grate	knight	hare
flower	stair	night	bee
sew	be	so	flour
great	hair	made	stare

Challenge: Can you include some of these homophones in a sentence

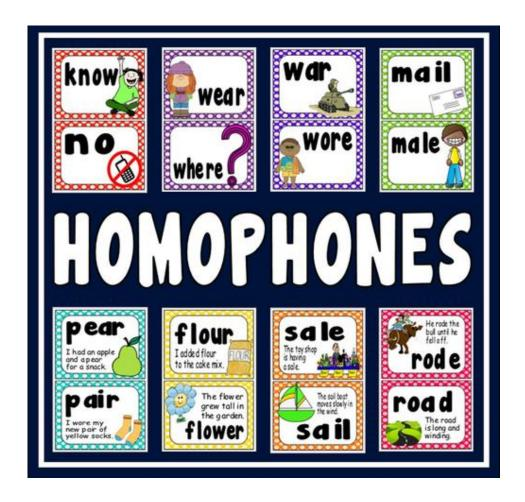
English - Challenge 2

Watch this clip to remind yourself what homophones are: https://www.bbc.co.uk/teach/class-clips-video/english-ks2-wonderful-words-homophones/z732t39

Homophones Two, to or too? Are you going _____ the fair? There are only _____ places left! There are _____ many people in here. New or knew? I _____ you would do that! Do you like my _____ shorts? This car is brand ______. Blue or blew? The wind _____ really hard. My favourite colour is ______. Is that ? So or sew? I couldn't climb over it, _____ I went around it. Do you know how to _____? Sea or see? Can you _____ me? There's nothing to _____ here. The ship sailed across the _____ Sun or son? The _____ is going down. My _____ plays football really well! The _____ shines really brightly.

English - Challenge 2 continued

Choose some of the homophones below to write your own sentences.



English – Challenge 3

Watch this clip to remind yourself what homophones are: https://www.bbc.co.uk/teach/class-clips-video/english-ks2-wonderful-words-homophones/z732t39

Homophones and Near Homophones Match-Up Activity

Match-up words from the grid that sound the same or similar, then write them down below.

bawl	whose
grate	he'll
groan	bury
here	meet
break	whether
heel	great
male	plane
main	brake
heal	reign
fair	grown
plain	not
scene	mail
berry	seen
knot	ball
weather	fare
who's	accept
effect	hear
rain	mane
meat	affect

except

rein

Tip: Not all homophones come in pairs.

English – Challenge 3 continued

Homophones and Near Homophones Match-Up Activity

Challenge:			
Put 4 of the words into interesting sentences, showing their different meanings.			

Maths - Challenge 1

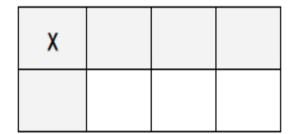
Partition your number into hundreds, tens and ones and set your calculation out in the grids below. You may want to draw your hundreds squares, ten sticks and ones to help you. The first example has been done for you.

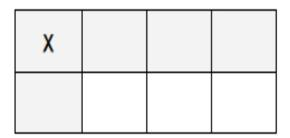
$$103 \times 9 = _{927}$$
 $182 \times 5 = _{___}$

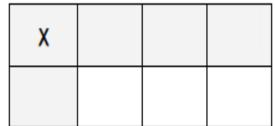
X	100	0	3
9			000000
426	900 5 x 2	0	27

X	100	80	2
5			

X		







Maths - Challenge 2

Use the column method to solve these multiplication problems. Watch this clip to remind you if you're not sure. https://www.khanacademy.org/math/arithmetic/arith-review-multi-digit-mult/v/3-digit-times-1-digit-example

^{1.} 493

× 2

2.

332

3.

205

× 4

.

× 8

137

^{5.} 941

<u>× 7</u>

6.

437

× 5

7.

28

× 6

8.

695

× 4

Task 2

Use the column method to solve the following multiplication problems:

$$1)234 X 4 =$$

$$3)632 X 7 =$$

Maths - Challenge 3

Use the column method to solve these multiplication problems. Watch this clip to remind you if you're not sure. https://www.khanacademy.org/math/arithmetic/arith-review-multiply-divide/arith-review-multi-digit-mult/v/3-digit-times-1-digit-example

<u>Task 1</u>

1. 892 × 5 ^{2.} 153 × 4 3. 988 × 5 4. 152 × 6

^{5.} 614 × 8

6. 84 × 7

^{7.} 50 × 6 ^{8.} 431 × 3

Task 2

1. 8,774 × 5 ^{2.} 6,608 × 7 3. 3,828 × 8 4. 8,468 × 4

Reading - all challenges

Child's Song in Spring

The silver birch is a dainty lady,

She wears a satin gown;

The elm tree makes the old churchyard shady,

She will not live in town.

The English oak is a sturdy fellow,

He gets his green coat late;

The willow is smart in a suit of yellow,

While brown the beech trees wait.

Such a gay green gown God gives the larches –

As green as He is good!

The hazels hold up their arms for arches,

When Spring rides through the wood.

The chestnut's proud and the lilac's pretty,

The poplar's gentle and tall,

But the plane tree's kind to the poor dull city –

I love him best of all!

by E. Nesbit

Topic – all challenges

Solida	Liquids	Gases