



Spelling Strategies



Writing the Word

On someone's back.

On your desk.



With your eyes.







Study the word.





<u>Underline</u> the difficult part.

Say the word carefully.



Speed Writing

How often can you

write the word correctly



in one minute?

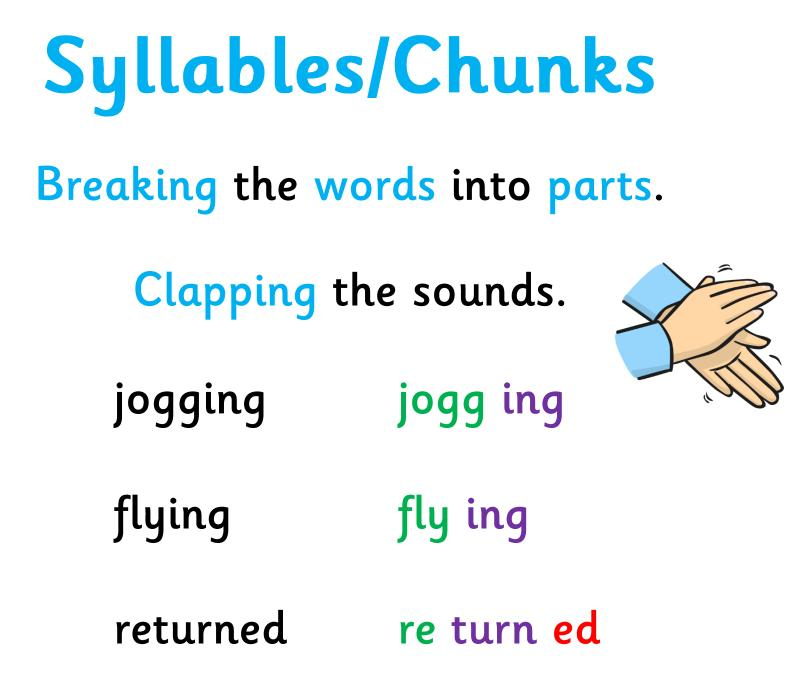




Making up a "<mark>story</mark>" to help spell a word.



sad - sally ate dumplings.



Look for Small Words Inside the Word

about a, out, bout


teacher tea, each, her, ache

Be Positive



We will try our best!







Words That Look the Same

Back is like pack and sack.

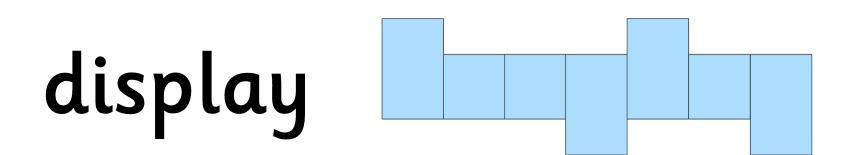


Use of Colour

Use a different colour for each letter.

Shapes of Words

Draw the shape of the word.



Making Words With Letters \mathcal{A}^{klty} Put a selection of letters in an arc.

See how many words you can make from the letters.

In Sand

Or using different materials;

paint, clay, paper.





Look at your word.

"Throw" it at the wall.

Can you still "see" it?

Spell it aloud.

Look Say Cover Write Check













Three Times

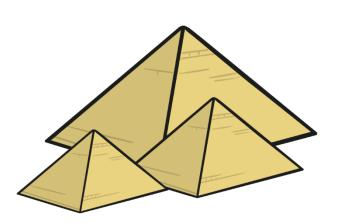
Write the word three times and in different colours.

three three three

Pyramid Writing

Write your word in the shape of a pyramid.

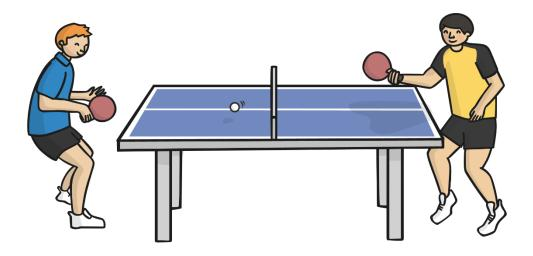




Rallying/Word batting

The players are two pupils who take turns spelling out words.

The **umpire** is one pupil, the reader/checker.



Dictionary Race

In small groups, each with a dictionary, each pupil chooses a word for the others to find as quickly as possible.





Muddled Letters

Pupils rearrange the letters of words making sure to always start with the original letter. Get other pupils to correct them.

Yseertyad - yesterday

Guess the Word

In pairs, take turns using a wipe board, one pupil writes one letter at a time for the other to guess the word. Give extra points for fewer guesses.







Teacher chooses a more difficult word. Write the word out 4 times and cut each word up. Pupils have to match the sections together.



ele ph an t e le p hant elep ha nt